Electromagnetic Flowmeter




measuring

monitoring

analyzing

MIS



OIO-Link

- Accuracy:
 <± (0.5% of Reading
 +0.3% of Full Scale)
- Monitoring, Transmitter Function, and Batching
- Bidirectional Measurement
- p_{max}: 230 PSIG; t_{max}: 158°F
- Connection:3" or 4" ANSI Flange





KOBOLD companies worldwide:

ARGENTINA, AUSTRALIA, AUSTRIA, BELGIUM, BULGARIA, CANADA, CHILE, CHINA, COLOMBIA, CZECH REPUBLIC, EGYPT, FRANCE, GERMANY, HUNGARY, INDIA, INDONESIA, ITALY, MALAYSIA, MEXICO, NETHERLANDS, PERU, POLAND, REPUBLIC OF KOREA, ROMANIA, SINGAPORE, SPAIN, SWITZERLAND, TAIWAN, THAILAND, TUNISIA, TURKEY, UNITED KINGDOM, USA, VIETNAM

KOBOLD Instruments, Inc. 1801 Parkway View Drive Pittsburgh, PA 15205

Main Office: 1.800.998.1020

1.412.788.4890 info@koboldusa.com www.koboldusa.com

OBOLD

Electromagnetic Flowmeter Model MIS

Description

The new MIS electromagnetic flowmeter was developed for measuring and monitoring medium-sized flow of conductive liquids in pipes. The electromagnetic measurement principle is as follows. According to Faraday's Law of magnetic induction, a voltage is induced in a conductor moving through a magnetic field. The electrically conductive measuring agent acts as the moved conductor. The voltage induced in the measuring agent is proportional to the flow velocity and is therefore a value for the volumetric flow. The flowing media must have a minimum conductivity. The induced voltage is picked up by two sensing electrodes which are in contact with the measuring agent and sent to the measuring amplifier. The flow rate is calculated based on the cross sectional area of the pipe.

The measurement does not depend on the process liquid and its properties such as density, viscosity and temperature. The two outputs can be independently set to switch, or provide an analog or frequency output. A batching function can also be selected, where output 1 is set to switch as NPN/PNP/PP and output 2 is set as the control input.

Product Highlights

- Monitoring, Batching and Transmitter Function
- Batching Function has an External Control Input
- Colored, Multi-parameter Configurable TFT-display, Rotatable in 90° Increments
- Bidirectional Measurement
- Intuitive Setup Menu via 4 Optical Touch Keys
- 2 Configurable Outputs (Pulse/Frequency/Alarm and Analog Output)
- Grand and Resettable Totalizer

Common Application Areas

- Water Treatment
- Water Distribution Networks
- Waste Water Treatment
- Filtration Systems
- Industrial Applications

Technical Details

Measurement Process: Electromagnetic

Range: See Flow Specific Values

Media: Conductive Liquids

Minimum Conductivity: $\geq 20 \mu \text{S/cm}$ Max. Media Viscosity: 70 mm²/s Max. Pressure: 230 PSIG

Accuracy: $< \pm (0.5\% \text{ of Reading} + 0.3\% \text{ of}$

Full Scale)*

Repeatability: ± 0.2% of Full Scale

Response Time Flow t₉₀

(Alarm Output/

Pulse Output): < 250 ms **Mounting Position**: Universal

Straight Piping

Requirement: 5x Upstream, 3x Downstream

Pressure Drop

(Max. at 3 m/s): 25 mbar

Programming: via 4 Optical Touch Fields,

Can be used with Gloves

Housing: Powder-coated Aluminum Body,

PMMA Display Screen

Connection: Steel (ASTM A105), Epoxy-coated

(Corrosivity Category C4M)

Wetted Parts

Lining: NBR (Others on Request)

Electrodes: Hastelloy® C276

Protection: IP67

Media Temperature: 14...158°F Ambient Temperature: 14...140°F

Electrical Specifications

Supply Voltage: 19-30 V_{DC}, Internal Power Consumption,

Max. 200 mA

Display: TFT Display, 128 x 128 Pixels,

1.4" Display, Orientation Adjustable in 90°

Increments

Display Rate: 0.5...10 s, Adjustable

Pulse Output: Push-Pull, Freely Scalable, Configurable

for Partial and Accumulated Totalizer

Frequency Output: Push-Pull, Freely Scalable,

2 kHz @ Overflow f_{min} @ FS = 50 Hz f_{max} @ FS = 1000 Hz

Alarm Output: NPN, PNP, Push-Pull,

Configurable Max. 30 V_{DC}, Max. 200 mA

Short-circuit Proof

Analog Output: Active, 3 wire, 0(4)-20 mA,

Max. Load 500 Ω or 0(2)-10 V_{DC} ,

 $(R_i = 500 \Omega)$

Control Input: Active Signal U_{high} Max. 30 V_{DC}

 $0 < Low < 10 V_{DC}$ 15 $V_{DC} < High < Vs$

Batching Function: Batching Output OUT2:

Push-Pull, High Active Control Input OUT1:

START/STOP 0,5 s <t $_{high}$ <4 s

RESET $t_{high} > 5 s$

Electrical Conn: Plug M12x1, 4-pin

* Under Reference Conditions: Media Temperature: 59...86°F, 1 cSt, 500 µS/cm,

14.5 PSI, Ambient Temperature: 59...86°F

Electromagnetic Flowmeter Model MIS



Flow Specific Values

ANSI Flange	Measuring Range			
3"	2.65700 GPM			
4"	4.401,100 GPM			

Configuration of Outputs

Output 1 (OUT1, PIN 4)	Output 2 (OUT2, PIN 2)
Analog Output 4-20 mA	Analog Output 4-20 mA
Analog Output 0-20 mA	Analog Output 0-20 mA
Analog Output 2-10 V	Analog Output 2-10 V
Analog Output 0-10 V	Analog Output 0-10 V
Switching Output NPN/PNP/PP	Switching Output NPN/PNP/PP
Pulse Output PP	Pulse Output PP
Frequency Output PP	Frequency Output PP
Communication Mode M12 COM	
Communication Mode IO-Link	
Control Input	
Control Input Batching Function	Batching Output

IO-Link Specification

Manufacturer ID: 1105 (Decimal), 0 x 0451 (Hex)

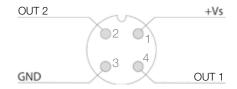
Manufacturer Name: Kobold Messring GmbH

IO-Link Specification:V1.1Bitrate:COM3Minimal Cycle Time:1.1 ms

SIO-Mode: Yes (OUT1 in Configuration IO-Link)

Block Parameterization: Yes
Operational Readiness: 10 s
Max. Cable Length: 65 feet

Electrical Connection MIS





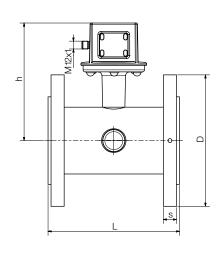
Electromagnetic Flowmeter Model MIS

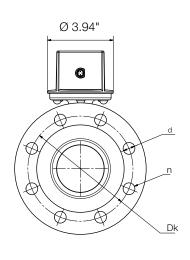
Order Details (Example: MIS-H 208R 1 HH 100)

Model	Material Lining ¹⁾	Flange Type/Size	Material Process Connection	Measuring and Grounding Electrodes ²⁾	Transmitter Mounting
MIS	H = Hard Rubber	208R = 3" ANSI, Class 150210R = 4" ANSI, Class 150	1 = Steel, Epoxy-coated	HH = Hastelloy®	100 = Integrated

¹⁾ Possible linings available upon request: EPDM, soft rubber ,and PTFE

Dimensions





Flange	Nominal Diameter	h	L	D	s	Dk	d	n
ANSI	3"	6.98"	7.87"	7.48"	1.02"	6.00"	0.75"	0.157"
150 lb	4"	7.29"	9.84"	9.06"	1.06"	7.50"	0.75"	0.315"

Weight

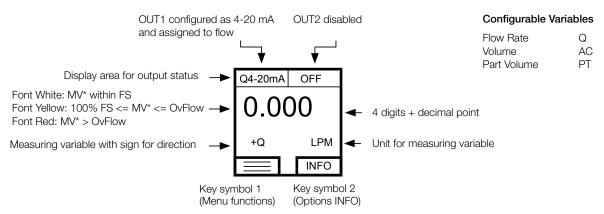
ANSI Flange	Pressure Rating	Weight
3"	Cl. 150	26.5 lbs
4"	Cl. 150	34.4 lbs

²⁾ Possible electrodes available upon request: platinum, stainless steel, tantalum, and titanium

Electromagnetic Flowmeter Model MIS



Measuring Mode, Display Layout "Single" Configurable



^{*} Measured Value

Measuring Mode, Display Layout "Dual" Configurable

